



# Report of the profile of COVID-19 cases in healthcare workers in Ireland

# week 48, 2020 (22/11/2020-28/11/2020) - week 11, 2021 (14/03/2021-20/03/2021)

### Report prepared by HPSC on 22/03/2021

This report includes data on healthcare worker (HCW) cases of COVID-19 (all case classifications – confirmed, probable, possible) notified to the national infectious disease surveillance system (CIDR) from week 48, 2020 (22/11/2020 - 28/11/2020) to week 11, 2021 (14/03/2021-20/03/2021). Appendix A provides a summary of HCW cases of COVID-19 since the pandemic commenced in Ireland from week 10 (01/03/2020- 07/03/2020) to week 11, 2021 (14/03/2021-20/03/2021). CIDR is a dynamic information system and data are continuously validated and updated.

#### Healthcare worker definition

Healthcare worker status is determined both by self-classification and workplace. The definition includes anyone who self identifies as a HCW irrespective of where they work. In addition, all staff that work in any healthcare facility (includes cleaners, household staff etc.) are classified as HCWs. The category includes healthcare workers employed both by public and private providers.

#### Summary

From week 48, 2020 to week 11, 2021, there was a total of 160,278 COVID-19 cases reported to the national surveillance system (CIDR), 16,001 (10%) were healthcare workers (HCWs).

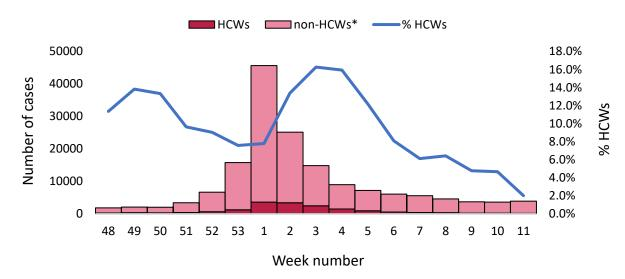
**Table 1:** Summary of healthcare worker COVID-19 cases notified to HPSC, week 48, 2020 – week 11, 2021, Ireland, (n=16,001)

| Characteristic of HCW COVID-19 cases                | Number             | %     |
|---|--------------------|-------|
| Total number of HCW cases                           | 16,001             | 100%  |
| Median age (IQR^)                                   | 41 (30-51) years   | -     |
| Total number hospitalised                           | 376                | 2.3%  |
| The median age (IQR) of hospital inpatient          | 45 (32-54.5) years |       |
| Total number admitted to intensive care units (ICU) | 39                 | 0.2%  |
| The median age (IQR) of HCW in ICU                  | 50 (44-59) years   | -     |
| Total number of deaths                              | 7*                 | 0.04% |
| The median age (range) for deaths                   | 60 (45-65)         |       |

^ Interquartile range.

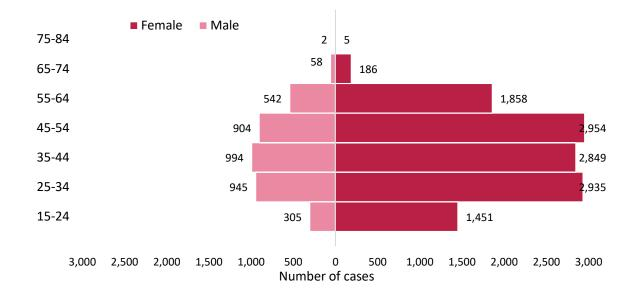
\*All confirmed COVID-19 cases.

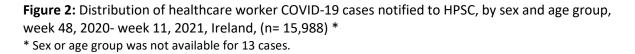
For the period from week 48, 2020 to week 11, 2021, the median age of HCW COVID-19 cases is 41 years (range 16-80 years). The number of female cases is disproportionately high (76.5%) among HCW COVID-19 cases compared to non-HCW COVID-19 cases (49.4%), most likely due to some HCW specialities e.g. nursing, being female dominated. The HSE region with the largest proportion of HCW cases is HSE East (34.8%).



**Figure 1**: Healthcare worker and non-health care worker COVID-19 cases and the proportion of weekly cases identified as HCWs, notified to HPSC, week 48, 2020 – week 11, 2021, Ireland, (n=160,278)

\*includes non-healthcare workers (n= 132,778) and cases with no information on HCW status (n=11,499)





Report prepared by HPSC on 22/03/2021 www.hpsc.ie

Of the 16,001 HCW COVID-19 cases notified to HPSC between week 48, 2020 and week 11, 2021, 77 (0.5%) cases were reported in week 11, 2021.

| Table 2: Health care worker COVID-19 cases notified to HPSC, by sex, age-group and HSE area, week |
|---|
| 48, 2020- week 11, 2021, Ireland, (n= 16,001)   |

|                   | Cland, (II- 10,001) | Number of HCW<br>cases<br>(n= 16,001) | Proportion of all<br>HCW cases (%) |
|-------------------|---------------------|---------------------------------------|------------------------------------|
| Sex               | Female              | 12,239                                | 76.5                               |
| Age-group (years) | 15-24<br>25-34      | 1,757<br>3,882                        | 11.0<br>24.3                       |
|                   | 35-44               | 3,848                                 | 24.1                               |
|                   | 45-54<br>55-64      | 3,860<br>2,401                        | 24.1<br>15.0                       |
|                   | 65-74               | 2,401                                 | 1.5                                |
|                   | 75-84               | 7                                     | 0.0                                |
|                   | Unknown             | <5                                    | 0.0                                |
| HSE area          | HSE E               | 5,562                                 | 34.7                               |
|                   | HSE M               | 738                                   | 4.6                                |
|                   | HSE MW              | 1,367                                 | 8.5                                |
|                   | HSE NE              | 1,871                                 | 11.7                               |
|                   | HSE NW              | 936                                   | 5.9                                |
|                   | HSE SE              | 1,724                                 | 10.8                               |
|                   | HSE S               | 2,302                                 | 14.4                               |
|                   | HSE W               | 1,501                                 | 9.4                                |

| ,               | 2021, Ireland, (n=16,001)   | Number of<br>HCW cases | Proportion of<br>all HCW cases<br>(%) |
|-----------------|-----------------------------|------------------------|---------------------------------------|
| HCW Role        | Healthcare assistant        | 3,969                  | 24.7                                  |
|                 | Nurse                       | 3,914                  | 24.4                                  |
|                 | Admin/Clerical worker       | 987                    | 6.2                                   |
|                 | Doctor                      | 672                    | 4.2                                   |
|                 | Catering/Kitchen worker     | 643                    | 4.0                                   |
|                 | Cleaning/household staff    | 395                    | 2.5                                   |
|                 | Pharmacy worker             | 361                    | 2.3                                   |
|                 | Social work                 | 337                    | 2.1                                   |
|                 | Porter                      | 190                    | 1.2                                   |
|                 | Physiotherapist             | 137                    | 0.9                                   |
|                 | Paramedic                   | 131                    | 0.8                                   |
|                 | Other HCW                   | 1,976                  | 12.4                                  |
|                 | Unknown                     | 2,289                  | 14.3                                  |
| Location of HCW |                             |                        |                                       |
| role            | Acute Hospital              | 4,532                  | 28.3                                  |
|                 | Nursing Home                | 3,512                  | 22.0                                  |
|                 | Community services          | 1,279                  | 8.0                                   |
|                 | Community Hospital/LSU      | 803                    | 5.0                                   |
|                 | Centre for disabilities     | 539                    | 3.4                                   |
|                 | GP surgery                  | 261                    | 1.6                                   |
|                 | Mental Health Facility      | 219                    | 1.4                                   |
|                 | Hospice                     | 136                    | 0.9                                   |
|                 | Homeless - hub/hostel/hotel | 64                     | 0.4                                   |
|                 | Other HCW place of work     | 1,568                  | 9.7                                   |
|                 | Unknown                     | 3,088                  | 19.3                                  |

**Table 3:** Healthcare worker COVID-19 cases notified to HPSC, by HCW role and work location, week48, 2020 - week 11, 2021, Ireland, (n=16,001)

| , <u></u>           | (11, 2021, ireland, (ii=16,001) | Number of<br>HCW cases | Proportion of<br>all HCW cases<br>(%) |
|---------------------|---------------------------------|------------------------|---------------------------------------|
| Ethnicity           | White                           | 11,732                 | 73.3                                  |
|                     | Indian subcontinent             | 1,249                  | 7.8                                   |
|                     | Black African                   | 723                    | 4.5                                   |
|                     | Mixed background                | 128                    | 0.8                                   |
|                     | Black other                     | 58                     | 0.4                                   |
|                     | Roma                            | 49                     | 0.3                                   |
|                     | Chinese                         | 39                     | 0.2                                   |
|                     | Irish Traveller                 | 39                     | 0.2                                   |
|                     | Other                           | 762                    | 4.8                                   |
|                     | Unknown                         | 1,222                  | 7.7                                   |
| Country of<br>birth |                                 |                        |                                       |
|                     | Ireland                         | 9,398                  | 58.7                                  |
|                     | India                           | 1,098                  | 6.9                                   |
|                     | Philippines                     | 573                    | 3.6                                   |
|                     | Nigeria                         | 402                    | 2.5                                   |
|                     | Poland                          | 349                    | 2.2                                   |
|                     | Romania                         | 191                    | 1.2                                   |
|                     | Brazil                          | 135                    | 0.8                                   |
|                     | Pakistan                        | 102                    | 0.6                                   |
|                     | Other                           | 1,164                  | 7.3                                   |
|                     | Unknown                         | 2,589                  | 16.2                                  |

**Table 4:** Healthcare worker COVID-19 cases notified to HPSC, by ethnicity and country of birth, week48, 2020- week 11, 2021, Ireland, (n=16,001)

Of all HCW COVID-19 cases reported between week 48, 2020 and week 11, 2021, 6,022 (37.6%) were linked to outbreaks. Data are continuously validated and updated, therefore further reported cases may be linked to outbreaks.

| <b>Table 5:</b> COVID-19 cases in HCW notified to HPSC, linked to outbreaks by outbreak location, week |
|--|
| 48, 2020 - week 11, 2021, Ireland, (n=16,001)  |

| Outbreak location         | Number of HCW<br>cases | Proportion of all HCW<br>cases (%) |
|---------------------------|------------------------|------------------------------------|
| Nursing home              | 3,019                  | 18.8                               |
| Hospital                  | 1,027                  | 6.4                                |
| Residential institution   | 873                    | 5.4                                |
| Comm. Hosp/Long-stay unit | 318                    | 2.0                                |
| Private house             | 280                    | 1.8                                |
| Other healthcare service  | 269                    | 1.7                                |
| Extended family           | 75                     | 0.5                                |
| Workplace                 | 62                     | 0.4                                |
| Community outbreak        | 23                     | 0.1                                |
| Other                     | 76                     | 0.5                                |
| Not linked to outbreak    | 9,979                  | 62.4                               |

**Table 6**: Healthcare worker COVID-19 cases notified to HPSC, by mode of transmission, week 48,2020 - week 11, 2021, Ireland, (n=16,001)

|              |   | Number of<br>HCW cases | Proportion of<br>all HCW cases<br>(%) |
|--------------|---|------------------------|---------------------------------------|
| Mode of      |   |                        |                                       |
| transmission | Healthcare setting acquired: staff        | 6,268                  | 39.2                                  |
|              | Close contact with a known confirmed case | 3,821                  | 23.9                                  |
|              | Community transmission                    | 2,520                  | 15.7                                  |
|              | Healthcare setting acquired: patient      | 248                    | 1.6                                   |
|              | Travel related                            | 83                     | 0.5                                   |
|              | Under investigation                       | 3,061                  | 19.1                                  |

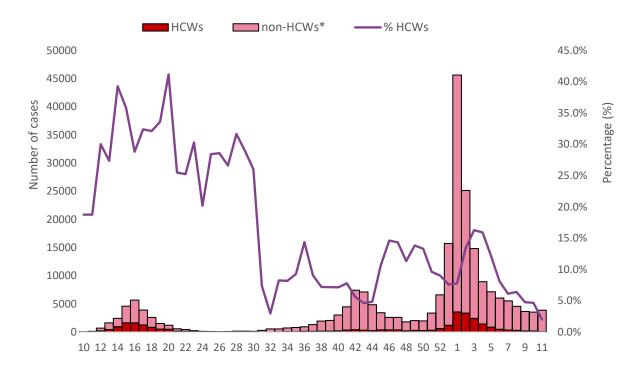
# Appendix A

From week 10, 2020 to week 11, 2021, there was a total of 231,171 COVID-19 cases reported to the national surveillance system (CIDR), 27,931 (12.1%) were healthcare workers (HCWs).

 Table A: Summary of healthcare worker COVID-19 cases notified to HPSC, week 10 2020 - week 11, 2021, Ireland, (n= 27,931)

| Characteristic of HCW COVID-19 cases       | Number           | %     |
|--|------------------|-------|
| Total number of HCW cases                  | 27,931           | 100%  |
| Median age (IQR)                           | 41 (30-51) years | -     |
| Total number hospitalised                  | 769              | 2.8%  |
| The median age (IQR) of hospital inpatient | 45 (33-54) years |       |
| Total number admitted to ICU               | 99               | 0.3%  |
| The median age (IQR) of HCW in ICU         | 51 (44-59) years | -     |
| Total number of deaths                     | 15*              | 0.05% |
| The median age (range) for deaths          | 59 (30-65) years | -     |

\*All confirmed COVID-19 cases.



\*includes non-healthcare workers (n= 182,831) and cases with no information on HCW status (n= 20,409)

**Figure A:** Healthcare worker and non-health care worker COVID-19 cases notified to HPSC, week 10 2020 -week 11, 2021, Ireland, (n=231,171)

# Acknowledgements

Sincere thanks are extended to all those who are participating in the collection of data and reporting of data used in these reports. This includes the HSE COVID-19 Contact Management Programme (CMP), staff in ICU units, notifying clinicians, laboratory staff, public health doctors, nurses, surveillance scientists, microbiologists and administrative staff.